07-Dec-2020



PT. Sample Indonesia

ABOUT COMPANY

CRIF Number	ID000000306
Tradestyle	Sample Indo
NPWP	XX.XXX.XXX.X-XXX.XXX
Latest Legalization	AHU-AH.XX.XX-XXXXXXX from 31-Mar- 2020
Legal Form	Perseroan Terbatas (PT): Private Limited Liability Company (PT)
Company Status	Active
Company Type	Headquarter
Start Activity Date	01-Jan-2018
Incorporation Date	31-Dec-2017
Employees	1600 Estimated
Activity Code(s)	20860100 Food and Kindred Products - BOTTLED AND CANNED SOFT DRINKS - ICED TEA
	AND FRUIT DRINKS, BOTTLED AND CANNED

Risk Indica	tor	3 - Medium
Credit Limit		1,000,000.00 USE
ADDRESS &	CONTACTS	
Address	-	, 10, Jl Bebas Hambatan, 1, RT 01 mur, Tebet, Kota Jakarta Selatan
		12345, DKI Jakarta, Indonesia
Telephone	s)	+62 21 11223344*
		+62 21 55667788
Fax(es)		+62 21 998844556
Handphon	e(s)	+62 878998855441
Email(s)		xxxx@sampleindonesia.co.ic
		xxxx@gmail.com
		www.sampleindonesia.co.ic

LOCATIONS

Current Location

Type of Occupation	Owned	Premises used as	Office
Location	Central business district	Premises is are proximity to A major road network	

OTHER COMPANY ADDRESSES

Current Addresses

Factory

Address 1	SI Factory, Jl Melati, 1, MM2100, Cibitung, Cikarang Barat, Kab. Bekasi, 17134, Jawa Barat,
	Indonesia

CRIF © 2022 PAGE **1** OF **21**



Requested on: 07-Dec-2020 Produced on: 28-Sep-2022

ACTIVITIES

Company Status Active

Date Activity Start 01-Jan-2018

Code	Description	Activity Level
20860100	Food and Kindred Products - BOTTLED AND CANNED SOFT DRINKS - ICED TEA AND FRUIT DRINKS, BOTTLED AND CANNED	1st
20860101	Food and Kindred Products - BOTTLED AND CANNED SOFT DRINKS - FRUIT DRINKS (LESS THAN 100% JUICE): PACKAGED IN CANS, ETC.	2nd
20860201	Food and Kindred Products - BOTTLED AND CANNED SOFT DRINKS - MINERAL WATER, CARBONATED: PACKAGED IN CANS, BOTTLES, ETC.	3rd

LEGAL STRUCTURE AND REGISTRATIONS

 Legal Form
 Perseroan Terbatas (PT): Private
 Valid from
 01-Jan-2019

 Limited Liability Company (PT)
 Major Investors Distribution
 Domestic invested company

Registrations

LEGALIZATION	AHU-AH.XX.XX-XXXXXXX	The Ministry of Law and Human Rights	31-Mar-2020
NPWP	XX.XXX.XXX.X-XXX.XXX	Direktorat Jenderal Pajak	-

CAPITALS

Capital		
Capital Type	Capital Amount	Start Validity Date
Authorized Capital	20,000.00 IDR	01-Jun-2020
Issued Capital	20,000.00 IDR	01-Jun-2020
Paid-up Capital	20,000.00 IDR	01-Jun-2020

CRIF © 2022 PAGE 2 OF 21



Requested on: 07-Dec-2020 Produced on: 28-Sep-2022

SIGNIFICANT CHANGES

Formerly registered as PT XXX Indonesia, the Company was established on January 17, 2012, in South Jakarta, with the authorized capital amounted to IDR 45,525 million, which was fully issued and paid-up by XXX Corporation (60.000%), and PT ZZZ Indonesia (40.000%).

On August 22, 2013, the Company signed a deed that contained changes in the composition of the board.

On May 21, 2014, the Company signed a deed with changes to the Board of Directors and Commissioners.

On August 12, 2014, the Company signed a deed with changes to the authorized capital, amounted to IDR 91,050 million, which was fully issued and paid-up by XXX Corporation (60.000 %), and PT ZZZ Indonesia (40.000 %).

On May 19, 2015, the Company signed a deed with changes to the Board of Directors and Commissioners.

On August 6, 2015, the Company signed a deed with changes to the Board of Directors and Commissioners.

On August 27, 2015, the Company signed a deed containing changes in the Company data in the form of reappointment.

On April 14, 2016, the Company signed a deed with changes to the Board of Directors and Commissioners.

On May 10, 2016, the Company signed a deed containing changes to the articles of association covering the purpose and objectives, and activities of the company.

On July 12, 2016, the Company signed a deed with changes to the authorized capital, amounted to IDR 132,063,026,248, which was fully issued and paid-up by XXXXX, Co., Ltd., (51.000%), XXX Corporation (29.400%), and PT ZZZ Indonesia (19.600%).

On October 10, 2016, the Company signed a deed and changed its name to PT XXXXX Indonesia (the Company), without changing its capitalization and shareholder structures.

On December 22, 2016, the Company signed a deed containing changes to the articles of association covering the purpose and objectives, and activities of the Company.

On January 31, 2017, the Company signed a deed with changes to the Board of Directors and Commissioners.

On February 27, 2018, the Company signed a deed with changes to the authorized capital, amounted IDR 186,745,747,736, which was fully issued and paid-up by XXXXX, Co., Ltd., (50.999%), XXX Corporation (37.334%), and PT ZZZ Indonesia (11.667%).

On April 19, 2018, the Company signed a deed containing changes to the articles of association covering the purpose and objectives, and activities of the company.

On April 22, 2019, the Company signed a deed with changes to the Board of Directors and Commissioners.

On March 10, 2020, the Company signed a deed with changes to the authorized capital, which amounted to IDR 241,428,467,698, which was fully issued and paid-up by XXXXX Co., Ltd., (40.09%) and XXX Corporation (59.91%).

From our findings so far, there has been no more change to the latest Company's deed as approved by the Ministry of Law and Human Rights.

CRIF © 2022 PAGE 3 OF 21



Requested on: 07-Dec-2020 Produced on: 28-Sep-2022

SHAREHOLDERS

Shareholders List

Total no. of Shareholders Total no. of Shares 20 **Total Amount of Shares** 20,000.00 IDR Shareholders list start validity date 01-Jun-2020

Shareholders						
Name	Country	Share Type	Amount per Share	Number	Amount	% *
A Mr Budi Sujaya	Indonesia	Ordinary Shares	1,000.00 IDR	10	10,000.00 IDR	50.00
Amr Anggi Sujaya	Indonesia	Ordinary Shares	1,000.00 IDR	10	10,000.00 IDR	50.00

^{*}Due to rounding, the total percentage of shares may slightly differ from 100.

Shareholders Details

Mr Budi Sujaya

Shareholder Type **Directors & Relatives** Country Indonesia

Mr Anggi Sujaya

Country Indonesia Shareholder Type **Directors & Relatives**

MANAGEMENT



MR BUDI SUJAYA

Nationality	Indonesia
Corporate Board Director:	Yes
Active in Day to Day Operations:	Yes
Current Title	President Director Valid from 01-Jan-2019

CRIF © 2022 PAGE 4 OF 21



Requested on: 07-Dec-2020 Produced on: 28-Sep-2022



MR ANGGI SUJAYA

Nationality	Indonesia
Corporate Board Director:	Yes
Active in Day to Day Operations:	Yes
Current Title	Director Valid from 01-Jan-2019



MR CHRISTIANO RONALDO

Nationality	Portugal
Corporate Board Director:	Yes
Active in Day to Day Operations:	Yes
Current Title	Director

MANAGEMENT ASSESSMENT AND AUTHORIZED SIGNATURES

The Management is deemed to have sufficient experience and industry expertise to manage the subject properly.

Based on our latest database, Mr. XXX is also in:

the Management Board of PT AAA, PT BBB, and PT CCC

the Supervisory Board of PT EEE, PT FFF.

Mr. Y is also in the Supervisory Board of PT ABC, PT DEF, PT GHH, and PT GGG.

As information, Ms. X (Commissioner of the Company) is the daughter of Mr. XYZ – the key figure of Mulia Group, and also the founder of the Company.

No negative issues have been founded so far from management, especially in business malpractice.

Any names on the Management Board of the Company are not found on the PEP (Politically Exposed Person) list check.

Authorized signature(s): The Board of Directors is obliged to obtain approval from a shareholders meeting.

CRIF © 2022 PAGE 5 OF 21

PAGE 6 OF 21



PT. Sample Indonesia

Requested on: 07-Dec-2020 Produced on: 28-Sep-2022

LITIGATIONS

CRIF © 2022

Search Date	09-Jul-2020	Charges Source	Local district Court - SIPP, Kota Jakarta Pusat, DKI Jakarta
Search Result	Present		
Case no.XXXXXXXXXXXXX - 09-Mar-2019			
Defendant Name	Defendat name	Plaintiff Name	Plaintiff Name
Other Information	·	_	the plaintiff partially and sentenced ses to the plaintiff in the amount of IDR
Search Date	09-Jul-2020	Charges Source	Local district Court - SIPP, Kota
			Jakarta Selatan, DKI Jakarta

Search Date 09-Jul-2020 Charges Source Supreme Court - Mahkamah
Agung, Kota Jakarta Pusat, DKI
Jakarta

Search Result Negative



Requested on: 07-Dec-2020 Produced on: 28-Sep-2022

RELATED COMPANIES

Parent

Company Name PT. Orang Tua Perusahaan Country Indonesia

Subsidiares

Company Name PT. Subsidiary Sample Indonesia Country Indonesia

Affiliates

Company Name PT. Affiliasi Sample Indonesia Country Indonesia

EMPLOYEES

Last Collection Data

Date of Figure	21-Sep-2022
Total Employees of the company*	1,600
*: Estimated value	

Previous Collection Data

Date of Figure	2021
Total Employees of the company*	1,467
*: Estimated value	

CRIF © 2022 PAGE 7 OF 21



Requested on: 07-Dec-2020 Produced on: 28-Sep-2022

Date of Figure	09-Jul-2020	
Total Employees of the company*	1,325	
*: Estimated value		
Date of Figure	2019	
Total Employees of the company*	1,300	
*: Estimated value		
Date of Figure	2018	
Total Employees of the company*	1,200	
*: Estimated value		
	4/1	
Date of Figure	2017	
Total Employees of the company*	1,000	
*: Estimated value		

PRODUCTION INFORMATION

Production Detail	s				
HS Code	220210	HS Description		Waters; including mineral and aerate other swe	d, containing added sugar or eetening matter or flavoured
Actual Production	on Quantity				530,000,000.00 Bottles
Actual Period			Per year	Actual Production Start Period	2018
Capacity Produc	tion Quantity				1,000,000,000.00 Bottles
Capacity Period			Per year	Capacity Production Start Period	2018

CRIF © 2022 PAGE 8 OF 21



Customer 4

Country

PT. Sample Indonesia

Requested on: 07-Dec-2020 Produced on: 28-Sep-2022

Individual(s)

Production Details Juices; mixtures of fruits or vegetables, unfermented, not **HS Code** 200990 **HS Description** containing added spirit, whether or not containing added sugar or other sweetening matter **Actual Production Quantity** 530,000,000.00 Bottles **Actual Period Actual Production Start Period** 2018 Per year **Capacity Production Quantity** 1,000,000,000.00 Bottles **Capacity Period** 2018 **Capacity Production Start Period** Per year

CUSTOMERS			
Customors Quantity	7		
Customers Quantity	7		
Country	Independe	Customer Tune	Dietributende
Country	Indonesia	Customer Type	Distributor(s
Customer 1			
Country	Indonesia	Customer Type	Department Store(s
Customer 2			
	Indonesia	Customer Type	Duning Agont/o
Country	indonesia	Customer Type	Buying Agent(s
Customer 7			
Country	China	Customer Type	Corporate Account(s
			22. p 2. 222 / 1000 8110(0
Customer 6			
Country	Indonesia	Customer Type	Retailer(s
			·

CRIF © 2022 PAGE 9 OF 21

Customer Type

Indonesia



Requested on: 07-Dec-2020 Produced on: 28-Sep-2022

Customer 5

Country Indonesia Customer Type Wholesaler(s)

SUPPLIERS

Suppliers Quantity 2

Sample Supplier 2

Country

Sample Supplier

Country Indonesia

SALES & PURCHASES

Sales

Exports & Sales - 2022

Total Sales Amount USD 400,000,000.00 (Estimated)

The company carries out: Sales to Local Customers, Sales to International Customers

Local Customers Sales

International Customers Sales

Exports & Sales - 2021

Total Sales Amount	USD 100,000,000.00 (Estimated)
The company carries out: Sales to Loca	Customers, Sales to International Customers
Local Customers Sales	80.00 %
International Customers Sales	20.00 %

CRIF © 2022 PAGE 10 OF 21



International Customers Sales

International Customers Sales

PT. Sample Indonesia

Requested on: 07-Dec-2020 Produced on: 28-Sep-2022

Exports & Sales - 2020		
Total Sales Amount	USD 200,000,000.00 (Estimated)	
The company carries out: Sales to	Local Customers, Sales to International Customers	
Local Customers Sales	80.00 %	

20.00 %

20.00 %

Exports & Sales - 2019		
Total Sales Amount	USD 300,000,000.00 (Estimated)	
The company carries out: Sales to	Local Customers, Sales to International Customers	
Local Customers Sales	80.00 %	

Exports & Sales - 2018	
Total Sales Amount	USD 350,000,000.00 (Estimated)
The company carries out: Sales to Lo	cal Customers, Sales to International Customers
Local Customers Sales	80.00 %
International Customers Sales	20.00 %

Export Co	untries	
Export to	Malaysia	Exports Percentage 50.00 %
Exported Goods	s (HS Classification)	381231 - Anti-oxidising preparations and other compound stabilisers; for rubber or plastics, mixtures of oligomers of 2,2,4-trimethyl-1,2-dihydroquinoline (TMQ)
Export to	Singapore	Exports Percentage 50.00 %
Exported Goods	s (HS Classification)	3812 - Prepared rubber accelerators; compound plasticisers for rubber or plastics, n.e.c. or included; anti-oxidising preparations and other compound stabilisers for rubber or plastics

Sales and Purchases Terms			
Credit Type Term	Credit Terms Application	Net Days from	Net Days to
Local Sales	Cash on Delivery	-	-
International Sales	Open Account	30	-

CRIF © 2022 PAGE 11 OF 21



Requested on: 07-Dec-2020 Produced on: 28-Sep-2022

OPERATION PERFORMANCE

The Company is a member of the XXX Group that operates in the logistics industry together with other affiliations and subsidiaries or better known as XXX . XXX Group itself is a sub-group of the YYY Group (The Group), engaged in various fields such as agribusiness, manufacturing, trading and services, and mining with more than 60 companies.

As the controlling shareholder of PT ZZZ and PT AAA, the Company is considered to have been able to develop the businesses of its two subsidiaries well. The increasing capital of PT AAA is an indication that the Company can maintain and develop the business of its subsidiaries well. Based on our database, the authorized capital of PT AAA has increased gradually

from IDR 2,000 million in 2004 to IDR 392,125 million in 2020. The increasing capital is followed by real business developments of PT AAA from the time it was established until today.

As quoted from its official website, PT AAA has its own facilities, such as 650 units of trucks of various types and sizes, 24 units of vessels, 17 units of tugboats, 100,000-sqm indoor, and 100,000-sqm outdoor storage warehouse. Based on our investigation, the warehouses are managed jointly by PT AAA and its related companies, including the Company. Technically, however, the Company itself does not do much activity in this business. The Company is noted to have at least 70,000-sqm assets on Jl. Raya KM 0, used for the warehousing activities (cargo center), is technically run by its subsidiaries.

Through PT AAA, the Company also owns 50.00% shares in PT BBB, which is a joint venture between PT AAA and FFF Co. Ltd. Not only with FFF Co. Ltd., but The Group has also established partnerships with many credible international companies in the transportation and storage business, Good Logistics (KL) Sdn., Bhd, ABC Logistics Co., Ltd, and JKL Logistics Network Limited.

The other subsidiary of the Company, namely PT ZZZ, can also book positive business development. According to ABCDE Excellence News (news published by ABCD Group), PT ZZZ booked significant growth from 2013 to 2015 (their revenue is claimed to increase by 4 times in 2015 compared to 2013)

It is stated that from 2017 to 2019, the Company was able to book positive revenue growth. In this on-going 2020, the performance of the Company's subsidiaries is also considered relatively positive. In general, the pandemic has likely reduced the frequency and volume of distribution of goods. The target market of the Company's subsidiaries for their transportation and storage activities is quite varying, such as the automotive sector, fast-moving consumer goods (FMCG), pharmaceuticals sector, and even the agriculture and plantation sectors. Furthermore, the flourishing number of e-commerce transactions and the increasingly intensive digitalization in various fields have made the logistics sector have better business prospects. The variety of the subsidiaries' target market makes the Company (indirectly) able to maintain a stable increase in its income well.

So far, the Company is still optimistic about receiving dividends from its subsidiaries in 2020 and managing its payment manner in a stable. As a company whose main business is holding Company and investment-related activities, the Company is supported by the shareholding, banking, and security brokerage companies. These three types of companies help the Company in managing investments in its subsidiaries optimally.

CRIF © 2022 PAGE 12 OF 21



Requested on: 07-Dec-2020 Produced on: 28-Sep-2022

CURRENT INVESTIGATION

On 28-Sep-2022, Susi Sujaya, Director, confirmed all information in this report.

Mode of Interview

Registry and Telephone

UNABLE TO LOCATE

The company cannot be contacted.

Repeated attempts to locate the subject company on 07-Jul-2020, 08-Jul-2020, 09-Jul-2020 were made in vain.

Source at captioned address reported that the subject moved with no forwarding address.

Source at captioned address declined to provide any information on the subject company.

Source at captioned address has no knowledge of subject company.

Source at captioned address reported no relationship with the subject company.

The subject is not currently inscribed at the local business registration office.

The subject is unknown to local sources and directories.

There is no listing of the subject on the buildings directory list.

The subject name provided is an individual's name who cannot be associated with a local operating company.

The subject is not a legal entity but a calling name for a group companies.

The address provided is a residential address.

The given address is incomplete.

CRIF © 2022 PAGE 13 0F 21



Requested on: 07-Dec-2020 Produced on: 28-Sep-2022

The local telephone company in Indonesia reported no listing for the subject.

The contact number provided is not in service.

The contact number provided is not published.

No response to the contact number provided.

The contact number provided is continuously engaged.

Correspondences have been sent to the company's email address(es). However, no reply has been received from the subject as of today.

The company's website address was not located via an internet search conducted.

BUSINESS EVENTS

Date	01-Jun-2020	
Event	Acquisition of	
Counterpart(s)	The subject company acquiring some companies	
Date	01-Jan-2020	
Event	Merger	
New Legal Form	Perseroan Terbatas (PT): Private Limited Liability Company (PT)	
Counterpart(s)	PT. Toko Sebelah	
Date	01-Jan-2019	
Event	Acquisition by	
New Legal Form	Perseroan Terbatas (PT): Private Limited Liability Company (PT)	
Counterpart(s)	PT XYZ	

OTHER FINANCIAL INFORMATION

Following the issuance of Law (UU) No. 11 Year 2020 on Job Creation (Cipta Kerja), which also regulates the revocation of the Law No. 3 Year 1982 concerning the Company's Mandatory Registration (UU WDP) that became the legal basis for the Government Regulation (PP) No. 24 Year 1998 as been amended lastly with PP No. 64 Year 1999 concerning the Company's Annual Financial Information (IKTP) and the Regulation of the Minister of Trade No. 25 Year 2020 concerning the Company's Annual Financial Statement or Laporan Keuangan Tahunan Perusahaan (LKTP); so there is no longer obligation for the Company to submit the Annual Financial Statement (LKTP) to the Ministry of Trade.

CRIF © 2022 PAGE 14 0F 21



Requested on: 07-Dec-2020 Produced on: 28-Sep-2022

BANKS

Bank Name	PT. Bank Mandiri (Persero) Tbk
Bank Name	PT. Bank Resona Perdania

INSURANCE

Company Name	PT Indonesia Insurance	
Insured Asset	Building	
Company Name	Badan Penyelenggara Jaminan Sosial (BPJS)	
Insured Asset	Workmen compensation	
Company Name	Badan Penyelenggara Jaminan Sosial (BPJS)	
Insured Asset	Personal liability	

HISTORICAL - LEGAL EVENTS

Changes in Company Name

Present Name *	PT. Sample Indonesia (From 01-Jun-2020)	
* Original company name		
Previous Name	Toko Sample Indonesia	
Previous Name	CV Sample Indonesia	

CRIF © 2022 PAGE 15 OF 21



Requested on: 07-Dec-2020 Produced on: 28-Sep-2022

Chang	ies in	Legal	Struc	ture
GIIGIIG			O LI GIO	

Current Legal Form	Perseroan Terbatas (PT): Private Limited Liability Company (PT) (From 01-Jan-2019)
Previous Legal Form	Commanditaire Vennootschap (CV): Limited Partnership (From 01-Jan-2018)

Changes in Registration Numbers

Current Registration No.	AHU-AH.XX.XX-XXXXXXX
Registration type	LEGALIZATION
Start Validity Date	31-Mar-2020
Issued by	The Ministry of Law and Human Rights
Former Registration No.	AHU-AH.XX.XX-XXXXXXX
Registration type	LEGALIZATION
Start Validity Date	31-Dec-2018
Issued by	The Ministry of Law and Human Rights

Changes in Company Address

Current Address	Menara Tinggi, 10, Jl Bebas Hambatan, 1, Tebet Timur, Tebet, Kota Jakarta Selatan, RT 01 RW 10, 12345, DKI Jakarta, Indonesia, (From 01-Jan-2019)
Address Detail	Head Office
Former Address	25, Jl Pegangsaan Barat, 3, Gambir, Gambir, Kota Jakarta Pusat, 13324, DKI Jakarta, Indonesia, (From 01-Jun-2020)
Address Detail	Head Office

BUSINESS PROSPECTS

In 2020, Indonesia's economy and even the world are being hit by tremendous obstacles due to the Covid-19 pandemic. The economies of several countries and bilateral cooperation relations are significantly disrupted. The pandemic greatly affects activities related to large and moving personnel or communities.

Based on the average growth until Q3/2020, PT VISI predicts that in 2020 it will experience an increase of -1.97%. This figure is based on

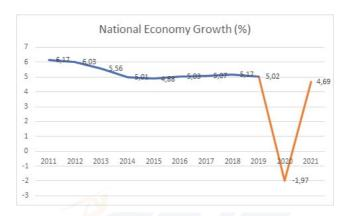
CRIF © 2022 PAGE 16 OF 21



Requested on: 07-Dec-2020 Produced on: 28-Sep-2022

Indonesia's average economic growth up to the 3rd quarter of 2020 and various constraints in the previous year and was exacerbated by the pandemic Covid-19. As the solving of the COVID-19 pandemic improves, business potential is expected to return to normal, and the economy will increase sharply. Based on this, PT VISI predicts that economic growth will increase to 4.69 in 2021. The estimated figure will still lower than in 2019 before the pandemic because there is still a recovery process in several areas caused by the pandemic.

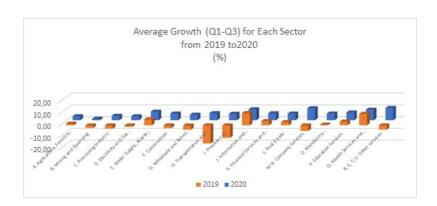
Graphic 1 National Economy Growth 2011-2021



Sources: Secondary Data from Central Statistics Bureau of Indonesia and reprocessed by PT VISI

The chart below is the information regarding the impact experienced by the industrial sector in Indonesia:

Graphic 2 Average Growth (Q1-Q3) for Each Sector from 2019 to 2020



Sources: Secondary Data from Statistics Indonesia (BPS) and reprocessed by PT VISI

The two (2) sectors have been greatly affected by the pandemic, namely the transportation and warehousing sectors with the accommodation and food providers sector. In 2019, the average growth for these sectors was 6% and 5.6%. However, after the pandemic, in 2020, there was a very significant average decline to -15.4% and -10.64%. These sectors are considered the most affected sectors because of the large human interaction level in their operations.

Graphic 2 Average Growth (Q1-Q3) for Each Sector from 2019 to 2020

CRIF © 2022 PAGE 17 OF 21



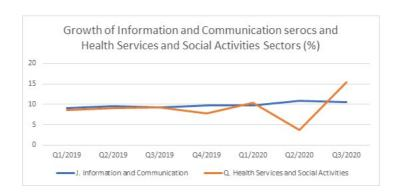
Requested on: 07-Dec-2020 Produced on: 28-Sep-2022



Sources: Secondary Data from Statistics Indonesia (BPS) and reprocessed by PT VISI

Based on Statistics Indonesia (BPS) data, in early 2020, there was a decline in growth from the transportation and warehousing sector, the accommodation and food supply industry in Q1/2020, by -4.16 and -3.92 or to 1.29% and 1.95%. It does not stop there; the Large-Scale Social Restrictions (PSBB) regulation causes both sectors' economies to decline sharply because most of their operations cannot be carried out. The two (2) industries experienced a more severe decline, by -36.68 and -27.55 or -30.8% and 22.02%. Lack of preparation for this pandemic condition has made them fall even more painful than it should have been, fortunately, along with the adaptation to this and the existence of regulations that allow the supporting sectors amid the pandemic to continue operating, in the next quarter, the condition starts to improve, especially for the food supply sector. With an alternative to selling online, it becomes a promising business potential. Not only to overcome conditions during a pandemic but also to provide new business methods in the future. It does not close that the sector is still experiencing a decline, but there are positive changes to grow. Although not as extreme as the two sectors, other sectors also experienced a decrease in average growth amid the pandemic conditions.

Based on the graphic of average growth above, only two (2) sectors have produced average positive change amid the COVID-19 pandemic, namely the information and communication industry and the health and social activities services sector.



Graphic 2 Average Growth (Q1-Q3) for Each Sector from 2019 to 2020

Sources: Secondary Data from Statistics Indonesia (BPS) and reprocessed by PT VISI

By entering 2020, there is an increase in the information and communication sector's growth and the health and social activities service sector in Q1/2020, namely 0.74 and 1.75 or to 9.8% and 10.39%.

The information and communication sector has a significant role and a solution to overcome the community's limited movement due to social distancing and physical distancing regulation during the COVID-19 pandemic as it is today. Many businesses and personalities use services from this sector to stay active and communicate well. Based on this, the demand for their services continued to increase and provided positive growth amid the pandemic. In Q2/2020 and Q3/2020, the unresolved pandemic conditions caused the demand to continue to grow, increased by 1.23 and 1.37 or to 10.83% and 10.63%.

CRIF © 2022 PAGE 18 OF 21



Requested on: 07-Dec-2020 Produced on: 28-Sep-2022

Likewise, health services' demand amid a pandemic closely related to health will undoubtedly increase with the service sector's health and social activities. By entering Q2/2020, there was a decline in this sector's growth by -5.42 to 3.71%, due to the lack of operating medical personnel and the scarcity of medical equipment, resulting in limited health services. This scarcity is caused by carrying out health protocols using high medical standard equipment. So that the public widely uses the trade-in equipment that should be used by medical personnel. However, in Q3/2020, there was an increase in growth again by 6.15 to 15.33% after handling these problems.

If this pandemic can be resolved before entering 2021, VISI predicts the economic conditions will recover. Although the recovery will not occur immediately (gradually), business opportunities will still be promising, and economic activity will gradually return to normal.

RISK EVALUATION



Risk Indicator explanation

The Company is assessed to be supported by good management capability with sufficient experience for more than 10 years and its Group. The Company does not register in any litigation and received some awards, indicate that the Company has good morality. The Company experienced an increasing trend from 2017 to 2019 due to extensive market coverage from domestic and overseas. It is an indication that the Company could verify its country and geographic risk, although significant customers come from domestic. Financially, the decline in revenue in the first half of 2020 resulted in efficiency activities, such as reducing the number of employees by the Company. It indicates that the Company has a high fixed cost and production cost. Despite sufficient internal cash to maintain its payment flow, sales decline may affect the Company's capital structure. Moreover, the automotive sector is one of the most affected sectors by Covid-19 pandemic, which requires more time to recover. Thus, the Company still has potential risk in running the business during the current circumstance.

*Please, refer to Rating Glossary in Appendix for further details.

Credit Worthiness

Capability	Good
Morality	Adequate
Payment	Prompt
Financial	Sound
Trend	Up

CRIF © 2022 PAGE 19 0F 21



Requested on: 07-Dec-2020 Produced on: 28-Sep-2022

APPENDIX

Customer service

If you require further information or have any concerns, please contact our Customer Service.

PT VISI GLOBALINDO DATA UTAMA

Jl. Layur Selatan No 17B, Jati, Pulogadung, Jakarta Timur,

13220 Jakarta, Indonesia

Telephone Number: +62 (21) 298-333-49
Email Address: visi.customercare-jk@crif.com

Inquiries should always contain the below minimum details:

- Full Company Name
- Full Headquarters Address
- Telephone Number
- Business Identification Number
- Contact Name
- Reference
- Order Date



CRIF © 2022 PAGE 20 OF 21



Requested on: 07-Dec-2020 Produced on: 28-Sep-2022

Disclaimer & confidentiality

THIS INFORMATION IS PROVIDED BY PT VISI GLOBALINDO DATA UTAMA (PT VISI) AT YOUR REQUEST SUBJECT TO THE TERMS AND CONDITIONS OF YOUR SUBSCRIPTION CONTRACT AND IS NOT TO BE DISCLOSED.

This report is furnished to the Subscriber in strict confidence for the sole and exclusive use by the Subscriber as one factor to consider in connection with credit and other business decisions. This report contains information compiled from various sources which PT VISI does not control and which has not been verified unless otherwise indicated in this report. PT VISI, therefore, does not accept responsibility for the accuracy, completeness, or timeliness of the report. PT VISI disclaims any and all liability for any loss or damage arising out of or in any way related to the use of the contents of this report. This report is strictly confidential and proprietary to PT VISI and/or information provider of PT VISI and may not be reproduced, published, or disclosed to others without the express written authorization of PT VISI

COPYRIGHT 2022 PT VISI GLOBALINDO DATA UTAMA THIS REPORT MAY NOT BE REPRODUCED IN WHOLE OR IN PART IN ANY FORM OR MANNER WHATSOEVER.

END OF REPORT

CRIF © 2022 PAGE 21 OF 21